

MINUTES

Board of Trustees Joyce Dalessandro Barbara Groth Beth Hergesheimer Amy Herman John Salazar

> Superintendent Rick Schmitt

#### SAN DIEGUITO UNION HIGH SCHOOL DISTRICT BOARD OF TRUSTEES

**BOARD WORKSHOP** 

THURSDAY, JUNE 5, 2014 5:00 PM DISTRICT OFFICE BOARD ROOM 101 710 ENCINITAS BLVD., ENCINITAS, CA. 92024

The Governing Board of the San Dieguito Union High School District held a Budget Planning Board Workshop on Thursday, June 5, 2014, at the above location, in the Board Room.

Attendance / Board: Joyce Dalessandro Barbara Groth Beth Hergesheimer Amy Herman John Salazar

Attendance / District Management:

Rick Schmitt, Superintendent Eric Dill, Associate Superintendent, Business Services Michael Grove, Ed.D., Associate Superintendent, Educational Services Delores Perley, Chief Financial Officer Cindy Skeber, Executive Assistant, Business Services Joann Schultz, Executive Assistant to the Superintendent / Recording Secretary

- 1. CALL TO ORDER President Dalessandro called the meeting to order at 5:00 PM.
- 2. PUBLIC COMMENTS No public comments made.

#### INFORMATION ITEMS

3. BUDGET PLANNING

Mr. Dill and Ms. Perley gave an update on the 2014-15 proposed budget including changes since January, the general fund revenue, categorical funding losses, general fund

Canyon Crest Academy • Carmel Valley MS • Diegueño MS • Earl Warren MS • La Costa Canyon HS • North Coast Alternative HS Oak Crest MS • San Dieguito Adult Education • San Dieguito High School Academy • Sunset HS • Torrey Pines HS

expenditures, potential CalSTRS rate increases, the Local Control Accountability Plan (LCAP), general fund encroachment, multi-year projection, why reserves matter, special funds highlights, and the 2014-15 proposed budget timeline, as presented. Revisions were made to the presentation and distributed at the meeting *(as attached)*.

6. ADJOURNMENT

The meeting was adjourned at 6:01 PM.

Beth Hergesheimer, Board Clerk

**Rick Schmitt, Superintendent** 

une 19 2014

Date

June 19. 2014

Date

Attachment to 06-05-14 BWS Minute

> 2014-15 Proposed Budget

## SAN DIEGUITO UNION HIGH SCHOOL DISTRICT BOARD WORKSHOP BUDGET PLANNING UPDATE JUNE 5, 2014

### WHAT HAS CHANGED SINCE JANUARY?

ltem	Governor	Assembly	Senate
Proposition 98	\$60.85 billion	\$63.09 billion	\$63.85 billion
Common Core State Standards	\$26.7 million	\$1.25 billion	\$550 million
Local Control Funding Formula	\$4.5 billion	\$4.63 billion	\$4.83 billion (\$330 million targeted for CTE and Transportation)
Mandated Costs	No appropriation	\$313 million	\$457 million
Regional Occupational Programs	No appropriation	\$384 million to re- establish ROCP outside LCFF	No appropriation
CalSTRS	Increase contributions over seven years		/en years

## WHAT HAS NOT CHANGED SINCE JANUARY?

- No proposal for a statewide school facilities bond
- No new funding to address special education shortfalls
- No payments on the prior-year state mandate credit card
- No additional funding for the Common Core State Standards (CCSS)
- No extension of maintenance of effort period for adult education or regional occupational centers/programs

2014-15 Proposed Budget

Board Workshop - 6/5/14


2014-15 Proposed Budget



	2013-14 Spring	2014-15 Proposed	Difference
Total Income	107,843,347	104,610,274	(3,224,073)
Total Expenditures	107,823,467	106,220,850	(1,602,617)
Surplus (Deficit)	10,880	(1,610,516)	(1,621,576)
Unrest. Balance	13,008,650	12,598,074	(410,576)
Unrest. Reserve %	12.06%	11.86%	(0.20%)



Where the Money Comes From



#### O6-05-14 BWS Minutes

### **GENERAL FUND REVENUE**

- 2014-15 Property Tax is estimated to increase 2.5%
  - San Diego County official Property Tax estimate has not yet been received
- San Diego County Assessor estimates Assessed Value will increase 4.93%

Basic Aid District	Assessed Value	% Change
SDUHSD	52.1 billion	4.93
Cardiff	2.4 billion	3.76
Del Mar	14.2 billion	4.28
Encinitas	15.4 billion	6.21
RSF	5.7 billion	3.11
Solana Beach	14.4 billion	5.15
Carlsbad	18.2 billion	5.67
Julian HS	734 million	1.58
County-Wide		5.00



Basic Aid status depends on growth in Property Tax vs growth in LCFF funding

- Cautious Property Tax projections compared against current DOF LCFF projections would indicate a flip to LCFF in 2015-16
- Carlsbad USD is returning to state funding model

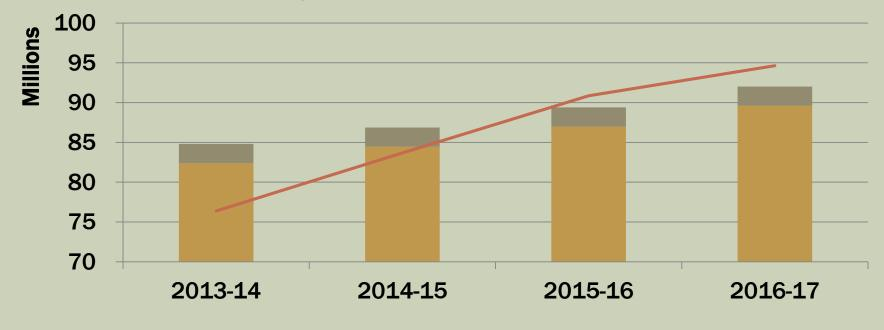
	2013-14	2014-15	2015-16	2016-17
Estimated LCFF Target	100,895,415	101,768,538	103,914,608	106,301,773
Estimated LCFF Funding	76,382,592	83,669,916	90,847,757	94,634,095
Estimated Property Tax	82,387,315	84,448,334	86,981,784	89,591,238
Difference	(6,004,723)	(778,418)	3,865,973	5,042,857
Projected Status	Basic Aid	Basic Aid	LCFF	LCFF



- Theoretically, a district's funding model is whichever generates the most income
- Educational Protection Account (Prop 30) Revenue complicates switching back and forth between Basic Aid and LCFF
  - EPA is an add-on to Property Tax revenue under Basic Aid
  - EPA offsets State Aid under LCFF
  - EPA would continue to be received under either model, however—
  - The District's LCFF would have to grow above the current combination of Property Tax + EPA in order to see an increase of funding
- The interplay of Fair Share & Hold Harmless with LCFF funding could also complicate future budget years



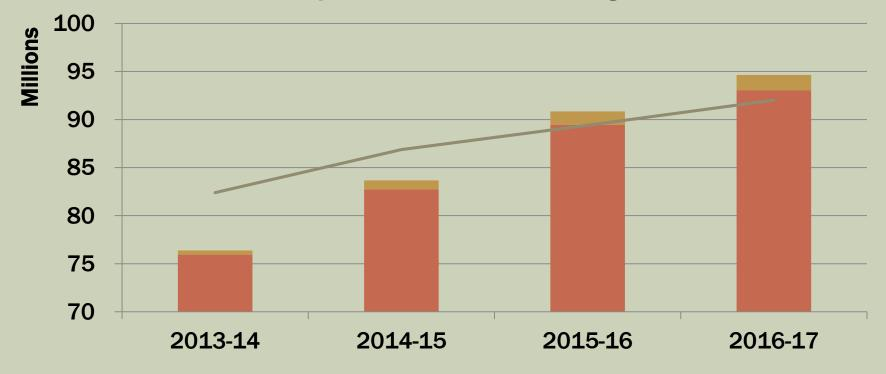
### LCFF must grow beyond the District's Property Tax + EPA Funding in order to benefit from LCFF



Estimated Property Tax Estimated EPA Funding — Estimated LCFF Funding



**Components of LCFF Funding** 



Est LCFF Base Grant Est LCFF Supplemental Grant — Est Property Tax + EPA



#### Common Core State Standards

- No additional funding for school districts
- One-time funding of \$200 / ADA received in 2013-14 must be spent by June 30, 2015
  - Professional Development
  - Instructional Materials
  - Technology related to CCSS
- Education Coalition continues to advocate for additional resources to implement CCSS

- Majority of one-time CCSS dollars budgeted toward Professional Development
- Some funding of Technology to support Smarter Balanced Assessment
- Instructional Materials budget will be created from Unallocated or Carry-Over amounts to develop math curriculum

	2013-14	2014-15
Professional Development		
Teachers on Spec Assignment	287,739	478,658
Substitutes and Extra Time	312,719	100,500
Associated Statutory Benefits	121,303	153,300
Materials & Supplies	17,006	4,000
Conferences, & Workshops	30,000	40,000
Consulting Services	400	
Technology		
Non-Capitalized Equipment	56,161	50,000
Computer Licensing	50	
Instructional Materials	0	0
Unallocated	459,525	\$317,162
Indirect Cost		56,380
	1,284,903	1,200,000

#### "Fair Share Reduction" is ongoing

- Equal to 8.92% of revenue limit
  - Applied to each district's total of categorical funds subject to the LCFF
  - Cuts in state aid to community-funded school districts not restored
- Hold harmless provision applies community-funded school districts will receive no less in state aid than received in 2012-13
- District must still implement a Local Control Accountability Plan (LCAP) and meet maintenance of effort requirements for Adult Education, ROP, and pupil transportation

Total 07/08 Categorical Funding - \$8,712,487

**Programs:** 

Administrator Training Advanced Placement Int'l Baccalaureate Bilingual Teacher Training & Peer Review Deferred Maintenance Home-to-School Transportation Math & Reading Prof. Dev. Pupil Retention Block Grant Supplemental Instruction Targeted Instructional Improvement

Total 14/15 Hold Harmless Funding - \$320,093

Adult Education Arts & Music Block Grant Community Based English Tutoring Economic Impact Aid Instructional Materials Block Grant Prof. Dev. Block Grant Regional Occupational Program Supplemental School Counseling Teacher Credentialing Block Grant

### Regional Occupational Program

- Maintenance of Effort requirement to spend no less than 2012-13 levels on ROP continues through June 30, 2015
- Revenue budget reduced by \$658k to reflect San Diego County Office of Education plan to reduce pass-through funding to school districts
- Capitol perspectives
  - Career Tech advocates continue to be vocal
  - Governor intent on funding ROP / CTE within LCFF
  - Various bills in legislature contemplating additional funding as a separate categorical program

Home-to-School & Special Education Transportation

- All funding eliminated under the Fair Share Reduction
- District continues to provide service
- Transportation now considered an unrestricted program
- Legislative proposals would increase funding to 50% of expenditures
  - District is advocating for funding entitlement outside of the LCFF

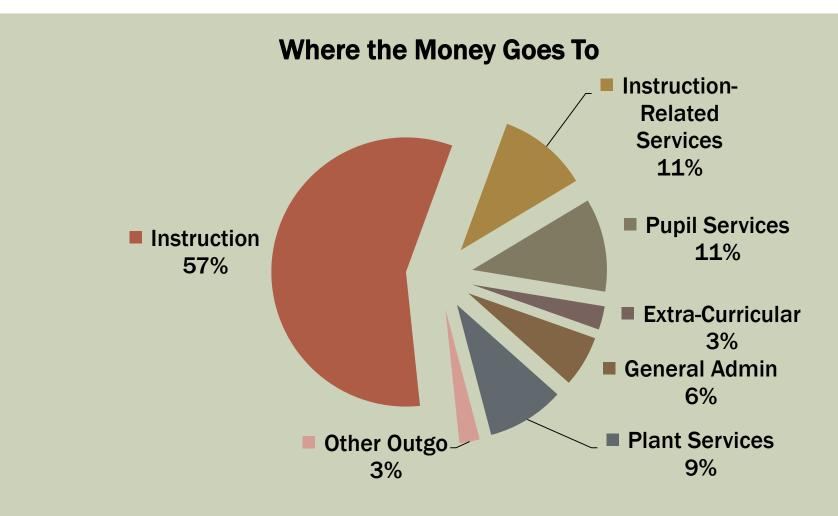
	2013-14 Spring	2014-15 Proposed
Home-to-School Transportation Expenditure Budget	1,158,198	1,179,895
Special Education Transportation Expenditure Budget	2,711,502	2,736,544

2014-15 Proposed Budget

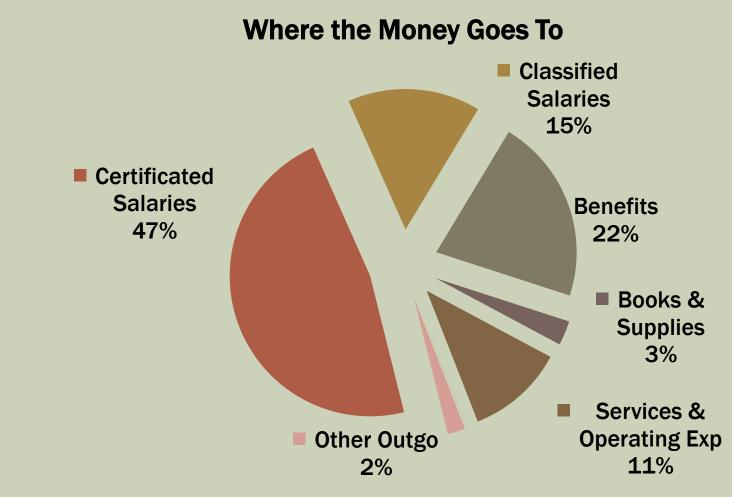
Board Workshop - 6/5/14

2014-15 Proposed Budget









#### Certificated Salaries

- Net increase of \$378K after retirement savings
  - Step & column increases
  - Counseling restoration of 1.6 FTE
  - Common Core additional 1.62 FTE Teachers on Special Assignment
  - MS #5 staffing

General Fund FTE	2013-14 Spring	2014-15 Proposed	Difference
Certificated	540.71	544.59	3.88
<b>Certificated Mgmt</b>	28.85	28.85	0
Total	569.56	573.44	3.88

#### Classified Salaries

- Net decrease of nearly \$90K
  - Network Supervisor replaced with Network Analyst
  - Decrease in Instructional Assistants
  - MS #5 staffing

General Fund FTE	2013-14 Spring	2014-15 Proposed	Difference
Classified	304.32	305.44	1.12
<b>Classified Mgmt</b>	17.30	16.30	(1.00)
Total	321.62	321.74	0.12

### Benefits

- \$717K increase related to Governor's proposal to increase employer contributions to CalSTRS
- \$659K estimated health & welfare rate increase
- \$310K workers' compensation rate increase
- \$244K PERS rate increase
- No changes to OPEB contribution at this time
  - Staff will bring back recommendation to begin increasing contributions for OPEB along with Fall Revision
  - Proposal will take into consideration:
    - Official property tax revenue estimate for 2014-15
    - Revised beginning balance and reserve levels following closure of 2013-14 fiscal year

### CalSTRS Unfunded Liability

- May Revision proposes to fully fund CalSTRS by 2045-46
- Plan kicks in immediately, beginning July 1, 2014
- Contribution rate increases proposed for all three parties:
  - State contribution rate increase
    - 3.041% to 6.3% over three years
  - Employee contribution rate increase
    - 8% to 10.25% over three years
  - Employer contribution rate increase
    - 8.25% to 19.1% over seven years
- No new funding to school districts to cover additional costs

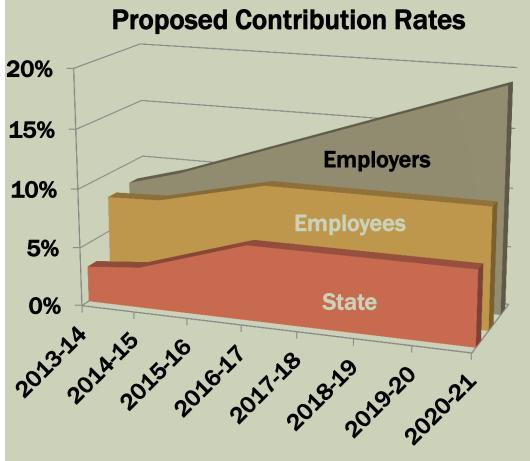
#### Governor's Proposal for Employer CaISTRS Contributions

#### Legislature's Proposal for Employer CaISTRS Contributions

2013-14	8.25%	2013-14	8.25%
2014-15	9.50%	2014-15	8.88%
2015-16	11.10%	2015-16	9.81%
2016-17	12.70%	2016-17	11.81%
2017-18	14.30%	2017-18	14.25%
2018-19	15.90%	2018-19	17.75%
2019-20	17.50%	2019-20	18.75%
2020-21	19.10%	2020-21	19.10%

#### 06-05-14 BWS Minute

## POTENTIAL CALSTRS RATE INCREASES



- The burden is clearly on the employers
- Of the current \$74 billion CalSTRS unfunded liability:
  - \$20 billion will be funded by the state
  - \$8 billion will be funded by employees
  - \$47 billion will be funded by employers

Source: School Services of California

#### Materials & Supplies

- Net reduction of \$3.1M
- Carry-over budgets will be added back in at Fall Revision
- Gifts & donations will increase this area over the budget year
- Services & Operating Expenses
  - Net reduction of \$281K
  - Special Ed budget savings realized in 2013-14 carried forward

## LOCAL CONTROL ACCOUNTABILITY PLAN

	2014-15	2015-16	2016-17
LCFF Supplemental Grant Target	2,214,395	2,258,640	2,306,800
LCFF Supplemental Grant Funding Estimate	932,978	1,383,040	1,583,219

- No additional funding provided to Basic Aid districts to implement LCAP
- Supplemental Grant funding levels are assumed to be within Property Tax revenue
- LCAP budget established as if the District were LCFF



### LOCAL CONTROL ACCOUNTABILITY PLAN

- Public hearing for LCAP at the Regular Meeting prior to public hearing for the 2014-15 Budget
- COE must approve the LCAP on or before October 8 if three conditions are met
  - The plan adheres to the SBE template
  - The district's budgeted expenditures are sufficient to implement the strategies outlined in its LCAP
  - The LCAP adheres to the expenditure requirements for supplemental and concentration funding
- Rubrics for assessing a school district's performance will not be adopted by the SBE until October 1, 2015

### **GENERAL FUND ENCROACHMENT**

#### Encroachment has a new benchmark

- Net decrease of \$1.9M due to programs and revenue shifting from the Restricted General Fund to Unrestricted
- Home-to-School and Special Education Transportation are now considered unrestricted programs
  - Expenditures are essentially flat, but are now Unrestricted
  - Contribution to Restricted General Fund is no longer necessary
- Special Ed revenue that had been classified as Restricted from Property Tax is now received as Unrestricted revenue
  - This appears to increase the encroachment of Special Ed by \$1.5 million, however, expenditures are actually lower than 2013-14

# MULTI-YEAR PROJECTION

2014-15 Proposed Budget

Board Workshop - 6/5/14

2014-15 Proposed Budget

### **MULTI-YEAR PROJECTION**

Multi-Year Projection 2014-15 Proposed Budget			
	2014-15	2015-16	2016-17
Revenue	104,610,274	107,160,566	109,340,452
Expense	106,220,850	108,231,969	109,980,365
Surplus (Deficit)	(1,610,576)	(1,071,403)	(639,914)
Unrest. Ending Balance	12,598,073	11,526,670	10,886,756
GF Reserve	11.86%	10.65%	9.90%
Certification	Positive	Positive	Positive
Board Workshop - 6/5/14	2014-15 Pro	oposed Budget	32



2012-13 Unrestricted General Fund Balance Plus Fund 17 Special Reserve as a Percent of Total General Fund Expenditures

Unified School Districts	14.81%
Elementary School Districts	23.03%
High School Districts	19.27%

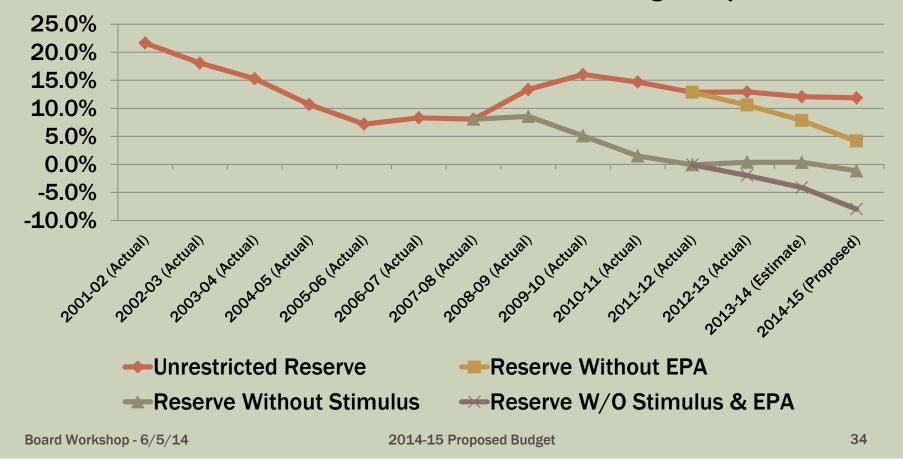
Reserve levels have remained relatively flat from 2010-11 through 2012-13

Reserves can help carry you through a tough financial time – but only temporarily since they are one-time funds

Source: School Services of California

### WHY RESERVES MATTER

Reductions Made During the Great Recession Would Have Been More Severe Without Reserves & Stimulus Funding & Prop 30





### WHY RESERVES MATTER

#### **SDUHSD Annual Surplus (Deficit)**



# SPECIAL FUNDS HIGHLIGHTS

2014-15 Proposed Budget

Board Workshop - 6/5/14

2014-15 Proposed Budget

## **SPECIAL FUNDS**

#### Prop AA Fund 21-39

- Series A issued at \$160 million in 2013
- Project commitments will bring available project funds down to \$6 million by the end of 2014-15
- Series B discussions and analysis will begin this fall
- Capital Facilities Funds 25-18 & 25-19
  - Escalation in developer permit activity results in increased revenue
  - Funds smaller projects tied to enrollment growth
- Deferred Maintenance Fund 14-00
  - State contributions and local matching requirements eliminated during the recession
  - While fund balance is nearly depleted, deferred maintenance needs are ongoing
  - Maintenance & Operations is reviewing the Five-Year Deferred Maintenance plan
  - Staff intends to renew annual contributions to the fund to protect the investment in our schools

## **SPECIAL FUNDS**

### Adult Education Fund 11-00

- Maintenance of Effort requirement to support Adult Education at 2012-13 spending levels continues through 2014-15
- Governor & legislature are mutually interested in establishing an ongoing single categorical program for Adult Ed
- District is collaborating with MiraCosta Community College to develop a regional plan to serve educational needs of adults
- Adult Education fund is projecting a surplus for 2014-15 despite ongoing loss of state revenue due to the Fair Share reduction
  - Overhead expenses have been reduced
  - Enrollment and associated revenue drives course offerings
  - Fund balance may change due to maintenance of effort at year end

## **SPECIAL FUNDS**

#### Cafeteria Fund 13-00

- Nutrition Services is projecting a deficit for 2014-15
- New regulations will negatively affect sales
  - Calorie and ingredient restrictions result in fewer beverage and snack options
  - Replacement menu items will be tested throughout the school year
- New shopping center across from Canyon Crest Academy will bring competition to the area
- No-Charge Breakfast will continue at campuses where state and federal revenue will cover costs



#### Regular Meeting, June 5, 2014

- Public Hearing for LCAP
- Public Hearing for Proposed General & Special Funds Budgets
- Regular Meeting, June 19, 2014
  - Adoption of LCAP
  - Adoption of General & Special Funds Budgets
- State Budget Timeline
  - Legislature to adopt by June 15, 2014
  - Governor to sign by July 1, 2014
  - Trailer & Clean-up Bills to be acted upon throughout Summer

#### Fall Revision

- Revised Beginning Balance and carryover amounts
- Review of Property Tax estimate
- Effect of State Budget & Trailer bills known